

Fire and EMS Division

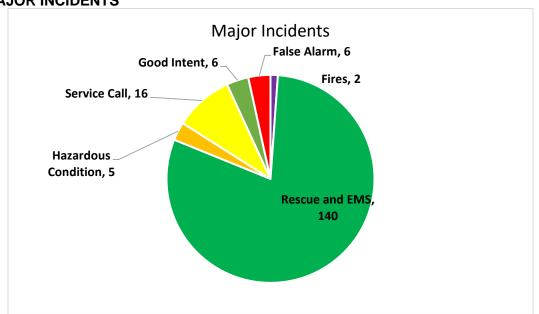
"Committed to excellence, delivered with pride."

Activity Report September 2023

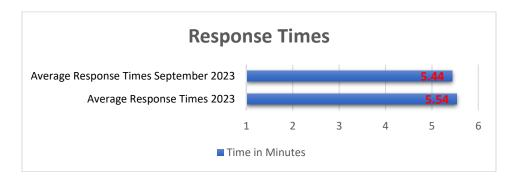
The Fire and EMS report for September 2023 shows a combined response of 177 calls for service: 113 EMS responses, including 9-second Medic responses; and 64 fire/rescue responses, including 7 general alarms. We received mutual aid 4 times and provided mutual aid 3 times. An average of 5.9 calls per day for the month.

Response by District:	EMS	Fire	Total
Eaton	104	56	160
Jackson	2	0	2
Washington	5	7	12
Other	2	1	3
Total	113	64	177

MAJOR INCIDENTS



AVERAGE RESPONSE TIME





Fire and EMS Division

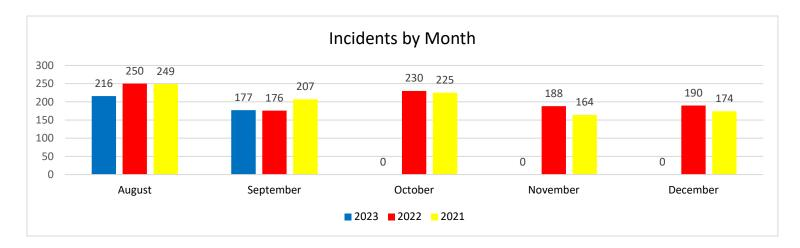
"Committed to excellence, delivered with pride."

Activity Report September 2023

OVERLAPPING CALLS (two or more units responding to incidents)

MONTH	OVERLAPPING	PERCENTAGE	TOTAL
January	56	31.64	177
February	102	48.34	211
March	98	56.32	174
April	96	45.93	209
May	64	32	200
June	91	42	216
July	83	38.07	218
August	74	34.26	216
September	58	32.77	177
October			
November			
December			

CALLS BY MONTH (THREE YEAR TREND)



TRANSPORT DESTINATION

